

Sunshine Solar Ltd Unit 30 Ashwellthorpe Ind Estate Ashwellthorpe Norfolk NR16 1ER

Tel: 01508 488188 E-mail: support@sunshinesolar.co.uk



Technical Data: AGM200-12

The AGM 200-12 is a general purpose battery with 10 years floating design life, meeting IEC, JIS, BS and Eurobat standards. With heavy duty, grid thickness plates, special additives, this series of batteries have a long life and reliable standby service life.

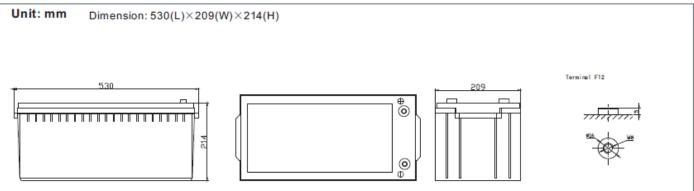
Specification:

Cells Per unit Voltage per unit Capacity Weight Max. Discharge Current Internal Resistance Operating Temperature range

Normal Operating Temp. Range Float Charging Voltage Recomm. Max Charging Current Equalization and Cycle Service Self Discharge

Terminal Container Material 6 12 200Ah@20hr-rate to 1.80V per cell @ 25°C Approx. 54.0 Kg 1800A (5Sec) Approx 4.0mΩ Discharge: -20°C ~ 60°C Charge: $0^{\circ}C \sim 50^{\circ}C$ Storage: -20°C ~ 60°C 25°C ± 5°C 13.6 to 13.8VDC/ unit average at 25°C 54A 14.6 to 14.8VDC/ unit average at 25°C Can be stored for more than 6 months at 25°C. Selfdischarge ratio less than 3% per month at 25°C. Please charge battery before using. Terminal F5/F12 A.B.S.(UL94-HB) Flammability resistance of U94-V1.

Dimensions

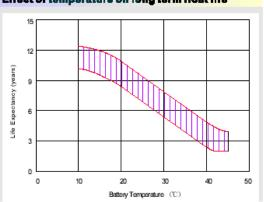


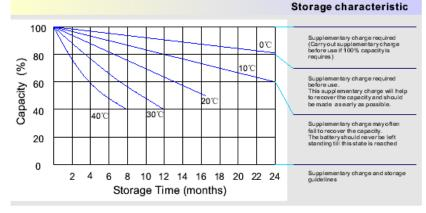


Sunshine Solar Ltd Unit 30 Ashwellthorpe Ind Estate Ashwellthorpe Norfolk NR16 1ER

Tel: 01508 488188 E-mail: support@sunshinesolar.co.uk

Effect of temperature on long term float life





Charge characteristic Curve for standby use

15 T 7.5 5.0

14 7.0 4.7

11 5.5 3.7

Charge Voltage (V)

13 6.5 4.3

12 6.0 4.0

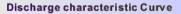
10 5.0 3.3

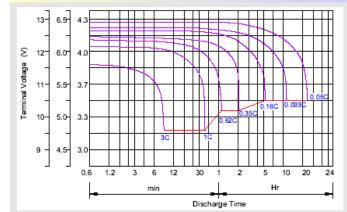
9 4.5 3.0

0

246

8





Constant Current Discharge Characteristics: A (25°C)

Charge Current

Charge Time (h)

10 12 14 16 18 20 24 28

Discharge 100% (0.05CA×20h) 50% (0.05CA×10h)

Charge Charge Voltage2.275V/C Charge Current0.1CA Temperature 25°C

Ť

F.V/Time	5MIN	10 MIN	15MIN	30MIN	1HR	2HR	3HR	4HR	5HR	8HR	10HR	20HR
9.60V	626.88	463.10	336.96	207.00	117.00	65.356	46.980	38.880	31.824	22.359	18.905	9.9980
10.0V	610.12	440.64	330.05	203.58	116.46	64.865	46.800	38.700	31.637	22.177	18.724	9.8162
10.2V	574.92	425.09	324.86	201.78	115.38	64.373	46.440	38.520	31.450	21.996	18.542	9.6345
10.5V	516.26	392.26	309.31	196.74	114.30	63.882	46.260	38.160	31.075	21.814	18.360	9.4527
10.8V	480.38	357.70	285.12	188.10	111.60	62.735	45.000	37.260	30.514	21.450	18.178	9.2709
11.1V	418.18	319.68	255.74	176.22	106.02	59.951	43.020	35.460	29.203	20.541	17.633	8.7255

120

100

80 🔗

20

1 0

r 0.24

0.20

0.16

0.12 O.12

Charge Charge

0.04

0

Constant Power Discharge Characteristics: W(25°C)

F.V/Time	5MIN	10MIN	15MIN	30MIN	1HR	2HR	3HR	4HR	5HR	8HR	10HR	20HR
9.6V	5970.5	4501.0	3314.0	2336.0	1338.1	751.84	542.16	449.28	368.41	259.46	21 2.58	112.29
10.0V	5848.5	4299.0	3245.1	2306.9	1331.6	748.89	541.08	448.20	366.16	258.37	210.40	111.20
10.2V	5520.9	4155.8	3201.1	2279.9	1321.9	742.01	537.84	446.04	365.04	256.19	209.31	110.11
10.5V	4971.4	3840.0	3052.4	2228.0	1309.0	735.13	534.60	442.80	361.67	254.01	207.13	109.02
10.8V	4610.2	3486.6	2804.5	2126.5	1276.6	724.32	521.64	430.92	356.05	248.55	204.95	107.93
11.1V	3979.5	3096.4	2504.3	1992.6	1209.6	690.91	495.72	410.40	338.08	239.83	198.41	103.56

Capacity Factors With Different Temperature

	· j · · · · · · · ·								
-20°C	-10°C	0°C	5°C	10°C	20°C	25°C	30°C	40°C	45°C
46%	66%	76%	83%	90%	98%	100%	103%	107%	109%

Discharge Current VS. Discharger Voltage

V							
Final Discharge Voltage V/Cell	1.75V	1.70V	1.60V				
Discharge Curent (A)	(A) ≤0.2C	0.2C< (A) <1.0C	(A) ≥1.0C				

Charge the batteries at least once every 6 months, if they are stored at 25°C